

# GDW50P/FNE



Power Rating		
Emergency Standby Power ESP	kVA	49.5
Emergency Standby Power ESP	kW	39.6
Prime power PRP	kVA	45.0
Prime power PRP	kW	36.0
Voltage	V	400/230
Frequency	Hz	50
Power factor	cos ф	0.8
Phases		3
Fuel		Diesel



## Ratings definition (ISO-8528)

**ESP** - Emergency Standby Power:

It is the maximum power available during a variable electrical power sequence, under the stated operating conditions, for which a generating set is capable of delivering in the event of a utility power outage or under test conditions for up to 200 h of operation per year with the maintenance intervals and procedures being carried out as prescribed by the manufacturers. The permissible average power output over 24 h of operation shall not exceed 70 % of the ESP.

## **PRP** - Prime Power:

It is defined as being the maximum power which a generating set is capable of delivering continuously whilst supplying a variable electrical load when operated for an unlimited number of hours per year under the agreed operating conditions with the maintenance intervals and procedures being carried out as prescribed by the manufacturer. The permissible average power output over 24 h of operation shall not exceed 70 % of the prime power.

G2 class load acceptance in accordance with ISO 8528-5:2013 Higher performance classes check upon request.

## Gensets are compliant with EC mark which includes the following directives:

- 2006/42/CE Machinery safety.
- 2014/30/UE Electromagnetic compatibility.
- 2014/35/UE electrical equipment designed for use within certain voltage limits
- 2000/14/EC Sound Power level. Noise emissions outdoor equipment. (amended by 2005/88/EC) If applicable
- 97/68/EC Emissions of gaseous and particulate pollutants. (amended by 2002/88/EC & 2004/26/EC) -If applicable
- EN 12100, EN 13857, EN 60204

Company with quality certification ISO 9001



Engine specifications		
Engine brand		Perkins
Model		1103A-33TG1
Operation Speed Nominal	rpm	1500
Engine cooling system		Water
Exhaust emission level		Non Emission Certified
Nr. of cylinder and disposition		3 in line
Displacement	cm³	3300
Aspiration	Туре	Turbocharged
Speed governor		Mechanical
Gross Engine Power ESP	kWm	46.5
Gross Engine Power PRP	kWm	42.2
Fan Power	kWm	0.9
Fan Air flow	m³/min	53
Total Oil capacity	I	8.3
Lube oil consumption PRP (max)	% fuel consumption	0.15
Total Coolant capacity	I	10.2
Fuel		Diesel
Specific Fuel consumption 75% PRP	g/kWh	217.6
Starting system		Electric
Electric circuit	V	12



Alternator specifications		
Alternator brand		Mecc alte
Model		ECP32 2S4 C
Winding		Standard
Winding Connections	Туре	Series Star
Frequency	Hz	50
Voltage	V	400
Phases		3
Power factor	cos ф	0.8
Stand-by rating 27°C	kVA	49.5
Continuous Nominal Rating 40°C	kVA	45
Efficiency @ 100% of load	%	87.6
Туре		Brushless
Poles		4
Standard AVR		DSR
Voltage tolerance	%	1
Class		Н
IP protection	-	23



m³/min	72
m³/min	7
°C	537
l/h	8.12
l/h	10.65
	m³/min °C




Fuel Tank - Options Available:		
To be ordered with the equipment		
AUTONOMY		
8PFT Running time 75% PRP	h	9.85
MFT-XS Running time 75% PRP	h	8.00
MFT-S Running time 75% PRP	h	14.78
MFT-M Running time 75% PRP	h	30.17
MFT-L Running time 75% PRP	h	61.58



PFT	Plastic Fuel Tank	Туре	8
	8PFT Fuel tank capacity	<u> </u>	80
	8PFT Fuel tank location		Internal
MFT	Metal Fuel Tank	Туре	XS
	MFT-XS Fuel tank capacity	I	65
	MFT-XS Fuel tank location		Internal
MFT	Metal Fuel Tank	Туре	S
	MFT-S Fuel tank capacity	I	120
	MFT-S Fuel tank location		With sub-base
	MFT-S EXTRA Length (only for open versions)	mm	281
	MFT-S EXTRA Height	mm	193
	MFT-S EXTRA Weight	Kg	145
MFT	Metal Fuel Tank	Туре	M
	MFT-M Fuel tank capacity	1	245
	MFT-M Fuel tank location		With sub-base
	MFT-M EXTRA Length (only for open versions)	mm	281
	MFT-M EXTRA Height	mm	193
	MFT-M EXTRA Weight	Kg	175
MFT	Metal Fuel Tank	Туре	L
	MFT-L Fuel tank capacity	I	500
	MFT-L Fuel tank location		With sub-base
	MFT-L EXTRA Length (only for open versions)	mm	323
	MFT-L EXTRA Height	mm	354
	MFT-L EXTRA Weight	Kg	216









Control panel - Options Available:	
MANUAL REMOTE START PANEL	MRS
AUTOMATIC CONTROL PANEL	ACP



## **MRS - MANUAL REMOTE START PANEL**

- · Manual and remote start controller
- · Automatic mains failure start function
- 3 phase mains measurements
- 3 phase generator protections
- Running hours
- 10 events, warnings or shutdown alarms with running hours stamp

Power supply by circuit breaker and/or terminal bus bar



## **ACP - AUTOMATIC CONTROL PANEL**

- Auto Mains Failure (AMF) function
- · Gen-set controller for single genset operating in standby or prime power modes
- Full gen-set monitoring and protection
- Detailed event and performance log with time and date
- Wide range of remote control modules available as option
- Wide range of I/O expansion modules available as option

Power supply by circuit breaker and/or terminal bus bar



## **CONTROL PANEL - Optional Equipment:**

External terminal board	ETB
Differential Protection	ADI



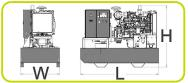
## **OPEN VERSION**

- · Baseframe made of welded steel profile
- Anti-vibration mountings properly sized
- Screwed support legs
- Hole for handling by crane
- Moving and rotating parts protection against accidental contact
- Grounding point to connect all metal parts to ground



## **Dimensional data Open Version**

Length	(L) mm	1875
Width	(W) mm	1000
Height	(H) mm	1203



Weight	Kg	776

## **OPTIONS AVAILABLE (ONLY FOR OPEN VERSION)**

Industrial Exhaust System	IES
Residential Exhaust System	RES
Critical Exhaust System	CES

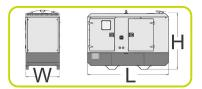


## **CANOPY VERSION**

- · Weatherproof Enclosure made of galvanized sheet metal allows to protect genset from corrosion and aggressive condition
- · Soundproofed enclosure tanks to high quality soundproof material and residential silencer, allows to have low noise emission level
- Three big large lateral doors allows an easy service and maintenance operation
- · Doors equipped with key lockable handles
- Baseframe made of welded steel profile
- · Anti-vibration mountings properly sized
- · Screwed support legs
- Hole for handling by crane
- Moving and rotating parts protection against accidental contact
- · Grounding point to connect all metal parts to ground

## **Dimensional data Canopy Version**

• •		
Length	(L) mm	2200
Width	(W) mm	1020
Height	(H) mm	1292



Weight	Kg	990
3 3	3	

## **Noise Level Canopy Version**

Guaranteed noise level (LWA)	dB(A)	87
Noise pressure level @ 1 m	dB(A)	70
Noise pressure level @ 7 m	dB(A)	58







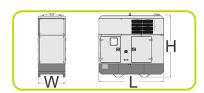
## **CANOPY EXTRA SILENT VERSION**

- Extra silent Enclosure with low noise emission, suitable for installation near city centre and in any place where severe noise emission restriction are present
- Extra Silent Enclosure guarantee very low noise emission thanks to an additional soundproofing module on the roof, high quality soundproof material and residential silencer installed inside the enclosure
- Weatherproof Enclosure made of galvanized sheet metal allows to protect genset from corrosion and aggressive condition
- Three big large lateral doors allows an easy service and maintenance operation
- Doors equipped with key lockable handles
- · Baseframe made of welded steel profile
- Anti-vibration mountings properly sized
- Screwed support legs
- · Hole in the baseframe for handling by crane
- Moving and rotating parts protection against accidental contact
- · Grounding point to connect all metal parts to ground



## **Dimensional data Canopy (Extra Silent Enclosure)**

Length	(L) mm	2200
Width	(W) мм	1020
Height	(H) mm	1883



Weight	Kg	1159
--------	----	------

## **Noise Level Canopy (Extra Silent Enclosure)**

Guaranteed noise level (LWA)	dB(A)	84
Noise pressure level @ 1 m	dB(A)	67
Noise pressure level @ 7 m	dB(A)	55



## **OPTIONS AVAILABLE (ONLY FOR CANOPY VERSIONS)**

Roof lifting Point	RLP



OPTIONAL FEATURES	
To be ordered with the equipment	:
Pre-Heating System	PHS
Air Shut-Off Valve	ASV
Electronic Engine Governor	EEG
Heavy-Duty Air Filter	HDF
Water Separator Filter	WSP
Exhaust Spark Arrestor	ESA
Hot Parts Protection	HPP
Alternator Winding Total Protection	WTP
Alternator anti-condensation heater	ACH
Galvanized skid base with fork lift poin	GSB



The information is aligned with the Data file at the time of download. Printed on 19/07/2021 (ID 11372)

©2021 | PR INDUSTRIAL s.r.l. | All rights reserved | Image shown may not reflect actual package. Specifications subject to change without notice

